# Munson Healthcare Press Conference

**WINSON HEALTHCARE** 

In

IIII

IIIII

000000

# **Stay Connected to Munson Healthcare**



Sign up for our Newsletter: munsonhealthcare.org/newsletter



Follow us on Facebook, LinkedIn, Instagram, Twitter, and YouTube



Visit us at munsonhealthcare.org



# **Today's Speakers**

Tuesday, April 6, 2021

Christine Nefcy, M.D., FAAP, Chief Medical Officer, Munson Healthcare

- Wendy Hirschenberger, M.P.H., Health Officer, Grand Traverse County Health Department
- Jennifer Morse, M.D., M.P.H., FAAFP, Medical Director, District Health Department #10 Dianne Michalek, Chief Marketing and Communications Officer, Munson Healthcare





**Christine Nefcy, M.D., FAAP** Chief Medical Officer Munson Healthcare



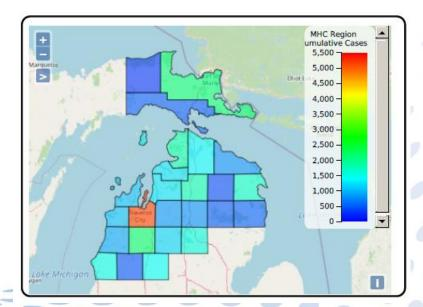
### **Current Data: COVID-19 in Northern Michigan**

MHC Region	Cumulative 31,982	Cases Increase 428
(	CUMULATIVE CASES	CUMULATIVE DEATHS
MHC Regions	31,982	633
State of Michigan	779,974	17,270
USA	30,372,016	551,391
Global	131,020,967	2,850,521

MHC Region	Breakout Cumulative Cases	CUMULATIVE DEATHS	Daily Cases*	Daily Deaths*
Confirmed	26,498	584	405	1
Probable	5,484	50	23	0
TOTAL	31,982	634	428	1
*Weekend Stat	e daily volume n	nay be combine	d for Saturda	ay and Sunday

MHC Region Diagnostic Tests									
	POSITIVE	NEGATIVE	TOTAL	% POSITIVE					
YTD	26,157	418,013	444,170	5.9%					
14 Day Avg	190	1,011	1,251	15.2%					
4/4/2021	193	1,011	1,204	16%					

	CUMULATIVE	LAST 14 DAYS	
Confirmed	4,548	529	
Probable	941	110	
TOTAL	5,489	638	



### **Current Data: COVID-19 Inpatients at Munson Healthcare**

#### COVID-19 Incident Command System Summary

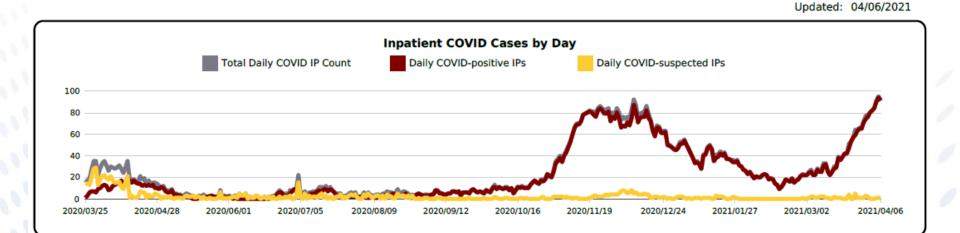
Updated: 04/06/2021

ENTITY NAME	DAILY COVID- POSITIVE IPS	DAILY COVID- SUSPECTED IPS	CUMULATIVE PATIENT DEATHS	CUMULATIVE EMP POSITIVES*
System Totals KMHC	91	1	188	<b>588</b> 3
MHC Cadillac	17	0	25	60
MHC Charlevoix	0	0	3	19
MHC Grayling	13	1	29	52
MHC Manistee	0	0	7	22
MHC MMC	53	0	123	367
MHC OMH	8	0	1	59
MHC POMH				6

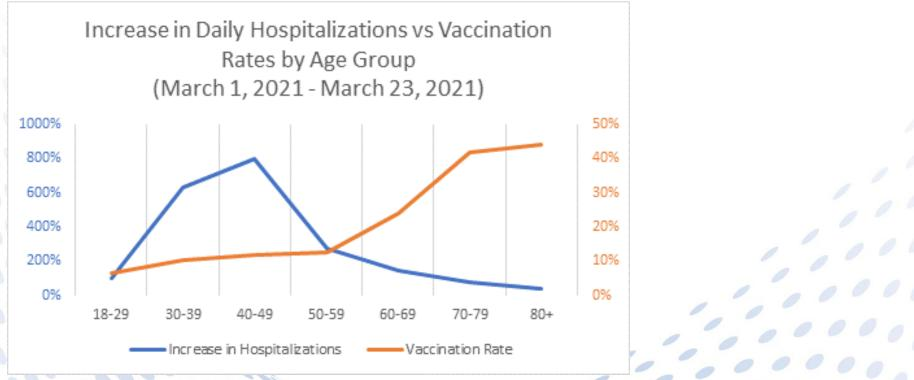
#### Counts are based on midnight census

Inpatients are those COVID-19 patients requiring hospitalization.

### **MHC Hospitalization Trends**

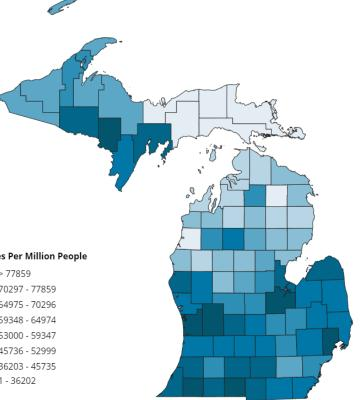


## **Hospitalization Trends: Age and Benefit of Vaccine**



Data collected by the Michigan Health & Hospital Association (MHA)

### Michigan: Where We Stand With COVID-19



Total Confirmed Cases

702,499 Total COVID-19 Deaths

16,239

Sunday & Monday Daily Confirmed Cases

### 10,293\*

Sunday & Monday Daily COVID-19 Deaths

21

Note on cases (04/05/21): Today's daily case count represents new referrals of confirmed cases to the MDSS since Saturday, April 3rd. Over the two days, Sunday and Monday, the average number of new confirmed cases is ~5146 per day.

04/05/2021

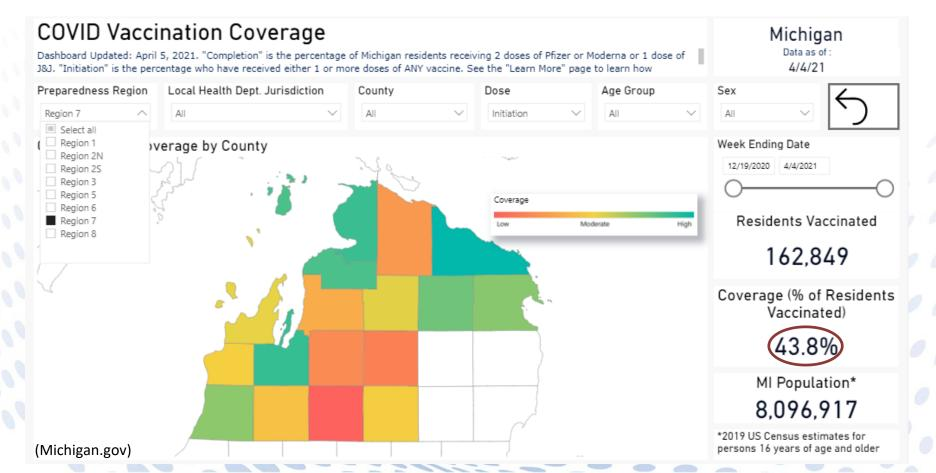
#### **Cases Per Million People**

NSON HEALTHCARE

(Michigan.gov)

Dashboard Updated: April	5, 2021. "Completion" is the percentage centage who have received either 1 or mo				Data as of : 4/4/21
Preparedness Region	Local Health Dept. Jurisdiction	County	Dose	Age Group	Sex 6
All 🗸	All 🗸	All 🗸	Initiation $\checkmark$	All 🗸	All ~ )
COVID Vaccine Cov	verage by County		Coverage Low Mo	derate High	Week Ending Date
	7				Coverage (% of Residents Vaccinated)
					36.5%
					MI Population*
			P		8,096,917
(Michigan.gov)					*2019 US Census estimates for persons 16 years of age and older

# **COVID-19 Vaccine Dashboard: Region 7**





# Munson Healthcare has provided more than 59,000 doses of vaccine through

- Mass Vaccination Clinics
- Family Doctors
- Local Health Departments



**COVID-19 Vaccine Supply Allocation** 



Federal Government allocating vaccine to retail pharmacies.



State is allocating to health departments, practices, health centers, hospitals and clinics based on *Social Vulnerability Index*.

# Vaccine Eligibility Update In Michigan

		Estimated schedule for first doses administered												
Phase	People covered	Dec	Jan	Feb	March	April	May	June	July	Aug	Sept	Oct	Nov	Dec
	Healthcare workers													
1A	Long term care residents and staff													
	75 years+ not covered above													
	Prioritized frontline responders													
	School and child care staff													
18	Corrections staff and detained individuals													
	Agriculture/food processing workers				March 1s	t								
	Other essential frontline workers													
	65-74 years old													
	50-64 with disabilities/pre- existing conditions				March	8th								
1C	Caregivers of children with special health care needs				March	8th								
	16-49 with disabilities/pre- existing conditions					larch 22n	d							
	Remaining essential workers													
2	50 to 64 years not covered above				N	larch 22n	d							
	16 to 49 years not covered above						April 5th							

Aichigan's estimated schedule for first doses administered as of March 12, 021 (MDHHS)

### W MUNSON HEALTHCARE

As of April 5, 2021, all areas of the state may, as vaccine supplies are available, implement vaccination of all people aged 16 and up who were not previously eligible.

# **COVID-19 and Quarantine**

### If I am exposed to the virus, how long do I have to quarantine?

- People who have been exposed to someone with COVID-19 must quarantine and monitor themselves for symptoms for 14 days following exposure. If you show any symptoms of the virus, you should immediately isolate and get tested.
- Due to increasing case rates and variant spread in Michigan, MDHHS has reinstated a standard 14-day quarantine for close contacts of COVID-19 cases. This will remove the option of reducing quarantine to 10 days, effective April 5, 2020.

#### Quarantine instructions for people who are fully vaccinated:

Fully vaccinated persons who meet criteria are no longer be required to quarantine following an exposure to someone with COVID-19. Individuals should keep their COVID-19 Vaccination Record Card to confirm their exemption from quarantine. Federal Government allocating vaccine to retail pharmacies.

W MUNSON HEALTHCARE

(Michigan.gov

# Health Department Updates

IIII

IIIII

0000



# Grand Traverse County Health Department

Wendy Hirschenberger, M.P.H. Health Officer



# **Grand Traverse County Health Department**

Wendy Hirschenberger, MPH

### **Grand Traverse County Updates**

### Metrics Rising In GT County

- 7-day average 39 cases per day average was 27 in November 2020 when case prioritization was initiated
- 20% of cases in March were 0-19 population; 43 school age cases in the last week
- O 76% of cases in last 30 days in those under 50 years of age
- Percent positivity rose from 3.6% to 11.4% over the last month (similar to November 2020 rise)
- Four cases of B.1.1.7 variant reported last 2 weeks
- Get tested! It's easily accessible!

### Mobilizing Satellite Clinics

- Planning for COVID-19 community clinics underway in GT County
- First Clinic: Fife Lake Twp. Hall on April 16 from 10 a.m. 5 p.m.
- Call Township Hall (231) 879-3963; Mon. Fri. 9 a.m. 1:00 p.m.

### 16+ <u>NOW</u> Eligible

- Fill out the survey at <u>www.gtcountycovid19.com/vaccine</u> to get in the queue to get vaccinated
- Anyone under 18 years must be accompanied by a parent or guardian for their appointment at NMC's Hagerty Clinic

# **Grand Traverse County Health Department**

Wendy Hirschenberger, MPH

### **Vaccination Distribution**

#### **Grand Traverse County Health Department Vaccinations:**

- This week GTCHD will administer 1203 first doses and 1982 2nd doses (3185 total doses)
- The cumulative number of vaccine doses administered during GTCHD vaccine clinics through April 5th are:
  - O 17,443 Initiated; 13,657 Completed
  - O 31,100 Total Doses

Vaccination coverage rates for GT County residents from the MDHHS COVID 19 Vaccination Dashboard: 49.1% overall population

Administration	Initiation			Completion		
Age Group	Cumulative Coverage	Residents Vaccinated	Population	Cumulative Coverage	Residents Vaccinated	Population
16-19 years	7.3%	306	4198	2.9%	120	4198
20-29 years	21.1%	2,261	10733	13.8%	1,485	10733
30-39 years	34.5%	4,055	11748	22.0%	2,585	11748
40-49 years	38.1%	4,116	10809	24.9%	2,695	10809
50-64 years	53.0%	10,548	19889	30.4%	6,043	19889
65-74 years	82.3%	9,612	11686	73.6%	8,603	11686
75+ years	88.7%	6,776	7640	81.7%	6,245	7640



# **District Health Department #10** Jennifer Morse, M.D., M.P.H., FAAFP Medical Director



## **District Health Department #10**

- Cases increasing
  - Don't wait to isolate or quarantine
  - Contact tracers very busy so may not call for a while
- Total vaccines administered as of April 5: 68,195
- Vaccine clinics
  - This week 2<sup>nd</sup> dose clinics
  - Next week –1<sup>st</sup> dose clinics Wed & Fri; 2<sup>nd</sup> dose clinic Sat
- Working on vaccinating special populations with Johnson & Johnson homebound, jails, shelters, etc.
- COVID-19 vaccine page: <a href="http://www.dhd10.org/covid-19-vaccine">www.dhd10.org/covid-19-vaccine</a>
- Coronavirus page: <u>www.dhd10.org/coronavirus</u>
- Sign up for Public Health Alerts at <u>www.dhd10.org/subcribe</u>

Thank you. **Questions?** 

um

IIIII

uum

000000

**D** 

### **Community Resources**

**211 Michigan** 211 or 844-875-9211 www.mi211.org Area Agency on Aging of Northwest Michigan (AAANM) 1-800-442-1713, 231-947-8920 info@aaanm.org Senior hotline: 231-715-5557 **Northwest Michigan Health Services** 

www.nmhsi.org

<u>231-947-0351</u>

Grand Traverse County Health Department www.grandtraverse.org/2394 gtchd@gtcountymi.gov or 231-715-5557

Health Department of Northwest Michigan and Benzie Leelanau District Health Dept.

www.nwhealth.org www.bldhd.org

**District Health Department #10** 

covid@dhd10.org or www.dhd10.org Sign up for Public Health Alerts at www.dhd10.org/subscribe



# **Stay Connected to Munson Healthcare**



Sign up for our Newsletter: munsonhealthcare.org/newsletter



Follow us on Facebook, LinkedIn, Instagram, Twitter, and YouTube



Visit us at munsonhealthcare.org

