# Munson Healthcare Press Conference

**WINSON HEALTHCARE** 

In

IIII

000000

# **Stay Connected to Munson Healthcare**



Sign up for our Newsletter: munsonhealthcare.org/newsletter



Follow us on Facebook, LinkedIn, Instagram, Twitter, and YouTube



Visit us at munsonhealthcare.org



# **Today's Speakers**

Tuesday, July 20, 2021

Christine Nefcy, M.D., FAAP, Chief Medical Officer, Munson Healthcare

Wendy Hirschenberger, M.P.H., Health Officer, Grand Traverse County Health Department

Jordan Powell, M.P.H., Epidemiologist, District Health Department #10

Dianne Michalek, Chief Marketing and Communications Officer, Munson Healthcare





# **Christine Nefcy, M.D., FAAP** Chief Medical Officer Munson Healthcare



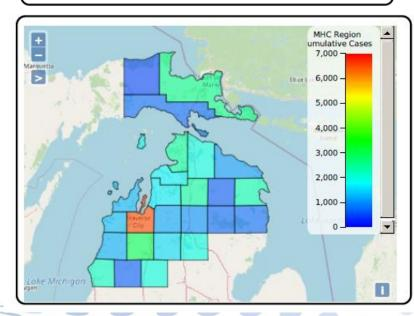
### **Current Data: COVID-19 in Northern Michigan**

MHC Region	Cumulative 42,595	Cases Increase 40	
(	CUMULATIVE CASES	CUMULATIVE DEATHS	
MHC Regions	42,595	841	
State of Michigan	1,003,432	21,108	
USA	33,643,529	603,170	
Global	177,011,962	3,842,815	

MHC Region	CUMULATIVE CASES	CUMULATIVE DEATHS	DAILY CASES*	DAILY DEATHS*
Confirmed	34,976	776	32	0
Probable	7,619	65	8	0
TOTAL	42,595	841	40	0
	te daily volume n			av and Sunda

MHC Region Diagnostic Tests					
	POSITIVE	NEGATIVE	TOTAL	% Positive	
YTD	35,075	514,142	549,217	6.4%	
14 Day Avg	8	580	588	1.3%	
7/15/2021	7	835	842	0.8%	

MHC Cases Per 100,000 People			
	CUMULATIVE	LAST 14 DAYS	
Confirmed	6,003	17	
Probable	1,308	4	
TOTAL	7,311	21	



### **Current Data: COVID-19 Inpatients at Munson Healthcare**

### **COVID-19 Incident Command System Summary**

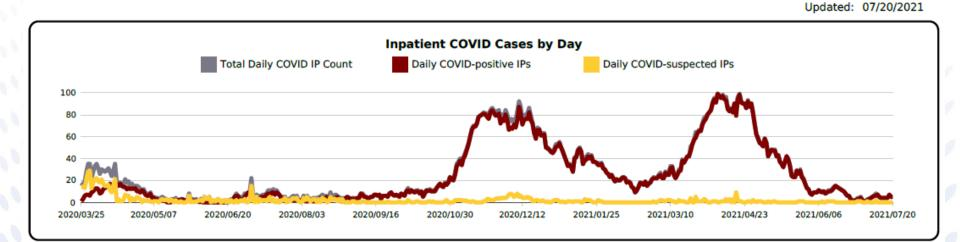
Updated: 07/20/2021

ENTITY NAME	DAILY COVID- POSITIVE IPS	DAILY COVID- SUSPECTED IPS	YTD PATIENT DEATHS
<b>System Totals</b> KMHC	5	0	258
MHC Cadillac	0	0	32
MHC Charlevoix	0	0	3
MHC Grayling	0	0	43
MHC Manistee	0	0	7
MHC MMC	4	0	169
MHC OMH	1	0	4
MHC POMH			

### Counts are based on midnight census

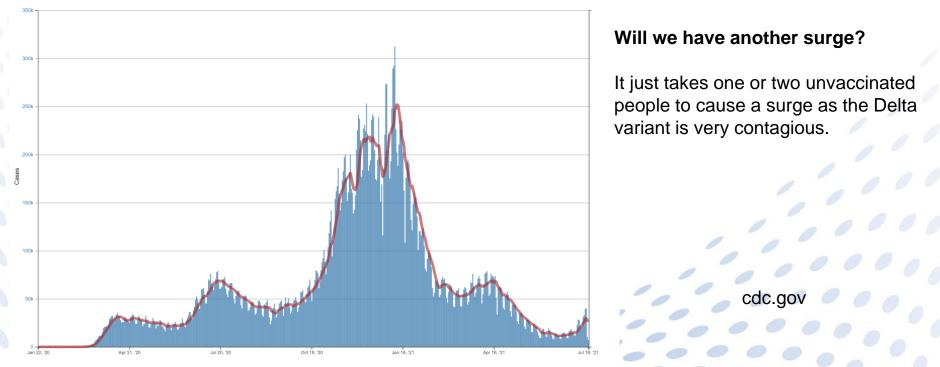
Inpatients are those COVID-19 patients requiring hospitalization.

### **Munson Healthcare Hospitalization Trends**

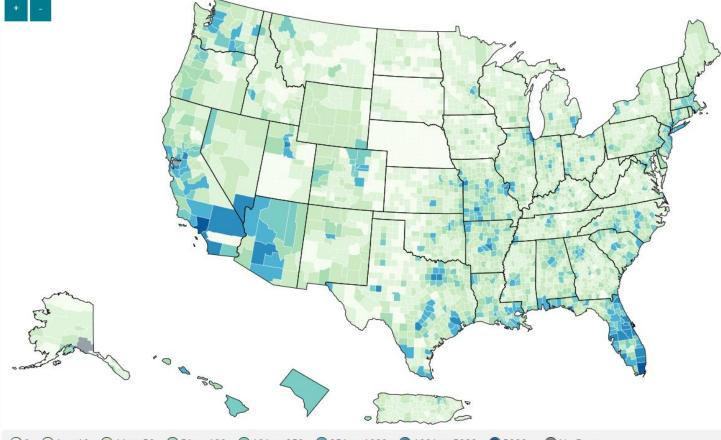


# Daily Trends in Number of COVID-19 Cases in the United States Reported to CDC

Daily Trends in Number of COVID-19 Cases in the United States Reported to CDC



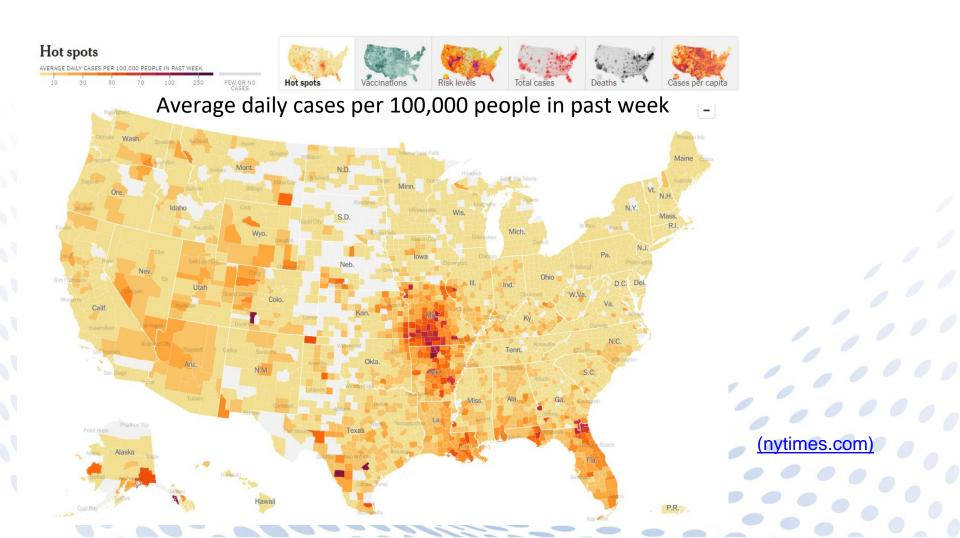
### **COVID-19 Reported Cases July 11 – July 17**

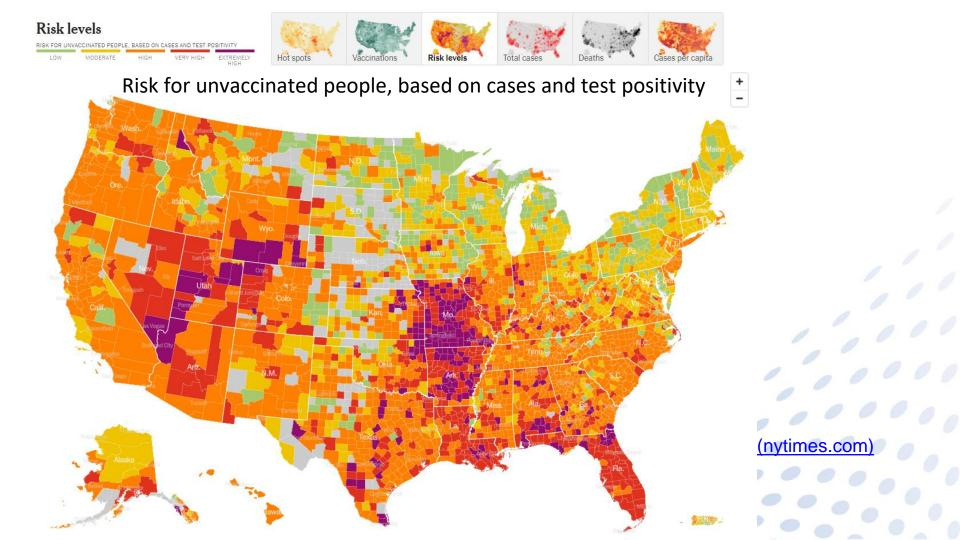


The number of new cases is increasing steadily.

cdc.gov

○ ○ 1 to 10 ○ 11 to 50 ○ 51 to 100 ○ 101 to 250 ○ 251 to 1000 ● 1001 to 5000 ● 5000+ ● No Data





## Delta Variant (B.1.617.2)

"There's a common theme among those behind the worsening COVID-19 numbers. **This is becoming a pandemic of the unvaccinated.** More than 97% of people getting hospitalized with COVID-19 now are unvaccinated."

"And **99.5% of deaths are among the unvaccinated.** Getting people vaccinated as quickly as possible "is our fastest, most effective way out of this pandemic."

Dr. Rochelle Walensky Director, U.S. CDC *Covid-19 briefing Friday, July 15, 2021*  Dr. Vivek Murthy US Surgeon General Sunday, July 18, 2021

# COVID-19 Treatment Options Remain Limited

### **Vaccination is Your Best Option**

- Avoid COVID-19
- Avoid hospitalization
- Avoid serious illness

### **COVID-19 Infusion Treatment** for Patients with Mild to Moderate Symptoms

If qualified, monoclonal antibody therapy for patients 12+ years must be administered within 10 days of the onset of symptoms.







# Munson Healthcare has provided more than **86,000** doses of vaccine through

- Mass Vaccination Clinics
- Family Doctors
- Local Health Departments



## **COVID-19 Vaccine Dashboard: Michigan**

### **COVID** Vaccination Coverage - Initiation

Dashboard Updated: July 16, 2021. "Completion" is the percentage of Michigan residents receiving 2 doses of Pfizer or Moderna or 1 dose of J&J. "Initiation" is the percentage who have received either 1 or more doses of ANY vaccine. See the "Learn More" page to learn how

Local Health Dept. Jurisdiction Preparedness Region County Initiation Completion Coverage Slicers  $\sim$ All ΔII ΔII Week Ending Date COVID Vaccine Coverage by County Coverage 12/19/2020 7/17/2021 70%-79.99% 60%-69.99% 50%-59.99% Residents Vaccinated 40%-49.99% 0%-39.99% 4.925.913 20%-29.99% 010%-19.99% < 10% Coverage (% of Residents Vaccinated) 1.3 **MI Population\*** 8.594.864 \*2019 US Census estimates for persons 12 years of age and older

Michigan

UNSON HEALTHCARE

(Michigan.gov)

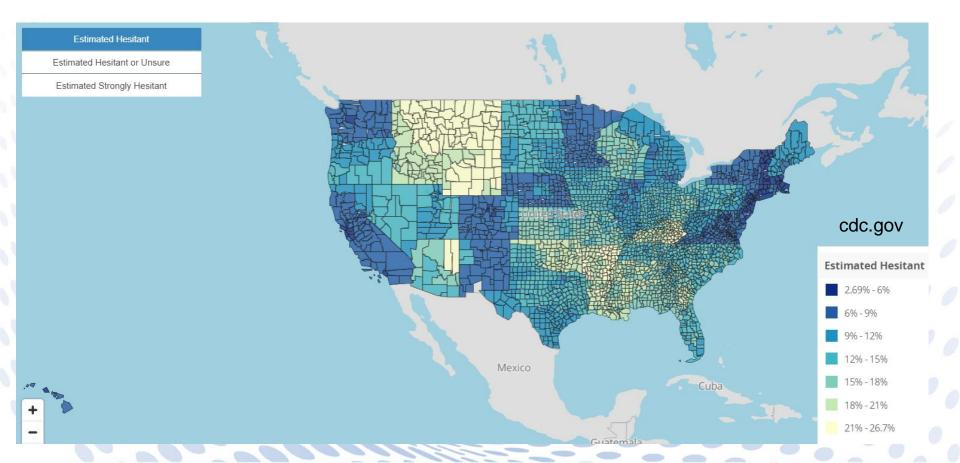
## **COVID-19 Vaccine Dashboard: Region 7**

#### **COVID Vaccination Coverage - Initiation** Region 7 Dashboard Updated: July 16, 2021. "Completion" is the percentage of Michigan residents receiving 2 doses of Pfizer or Moderna or 1 dose of J&J. "Initiation" is the percentage who have received either 1 or more doses of ANY vaccine. See the "Learn More" page to learn how Preparedness Region Local Health Dept. Jurisdiction County $\leftarrow$ Coverage Slicers Initiation Completion ΔII $\sim$ Region 7 ΔII Select all Region 1 overage by County Week Ending Date Region 2N Coverage 12/19/2020 7/17/2021 Region 25 070%-79.99% Region 3 60%-69.99% Region 5 50%-59.99% Region 6 **Residents Vaccinated** Region 7 40%-49.99% Region 8 30%-39.99% 237.909 20%-29.99% 010%-19.99% < 10% ~ Coverage (% of Residents Vaccinated) 60.7 **MI Population\*** 8,594,864 \*2019 US Census estimates for persons 12 years of age and older

W MUNSON HEALTHCARE

(Michigan.gov

### **COVID-19 Vaccine Estimated Hesitant**



## **Total Vaccinations in the United States**

Total Vaccine Doses		People Vaccinated	At Least One Dose
Delivered 390,174,755		Total	186,317,651
Administered 338,247,434		% of Total Population	56.1%
Learn more about the distribution of		Population ≥ 12 Years of Age	186,093,233
vaccines.		% of Population ≥ 12 Years of Age	65.6%
161.5M		Population ≥ 18 Years of Age	176,325,946
		% of Population ≥ 18 Years of Age	68.3%
People fully vaccinated		Population ≥ 65 Years of Age	48,719,268
		% of Population ≥ 65 Years of Age	89.1%

 Reports of complications are rare

Most common side effects remain sore arm, redness, swelling at injection site, some nausea and fever

CDC | Data as of: July 19, 2021 6:00am ET. Posted: Monday, July 19, 2021 2:16 PM ET

**Fully Vaccinated** 

161,473,715

161,344,692

153,693,698

43,461,597

48.6%

56.9%

59.5%

79.5%

cdc.gov

About these data

# mRNA Vaccines Have Been Around for 25 Years

- mRNA vaccines have been studied for years for flu, Zika, rabies, and cytomegalovirus (CMV).
- Expense to produce and logistical challenges (need for deep freezers) have limited their use in the past.
- The COVID-19 pandemic brought necessary resources and funding together to make them widely available.

### How mRNA COVID-19 Vaccines Work

#### the virus that causes COVID-19 Coronaviruses, like the one that causes COVID-19, are named for the crown-like spikes on their surface, called spike proteins. These spike proteins are ideal targets for vaccines. What is mRNA? Messenger RNA, or mRNA, is genetic material that tells your body how to make proteins. When your bod What is in the vaccine? accine, it can imes cause : The vaccine is made of mBNA e vaccine DOES wrapped in a coating that makes or chills. This is NOT contain ANY delivery easy and keeps the body irus, so it cannot and a sign that the ive you COVID-19. vaccine is working from damaging it. cannot change ur DNA in any wa How does the vaccine work? The mRNA in the vaccine teaches your cells how to make copies of the spike protein. If you are After the mRNA delivers the instructions, your cells breat exposed to the real virus later, t down and get rid of it your body will recognize it and know how to fight it off.

#### GETTING VACCINATED?

Understanding

For information about COVID-19 vaccine, visit: cdc.gov/coronavirus/vaccines



## It's OK to Have Questions!

- Your primary care doctor knows you best.
- Talk to your primary care doctor if you have questions about the COVID-19 vaccine.
- Munson Healthcare also offers an Ask a nurse line.

The COVID-19 Vaccine: Questions? Ask a nurse. 231-935-0951

# **Practice Respect, Patience, and Kindness**

Reasons Why People May Still Be Masking

- They may be immunocompromised.
- Work in a healthcare setting, like Munson Healthcare where masking is still required by OSHA.
- Hesitation around unmasked people who may not be fully vaccinated.
- Practicing extra caution around those ineligible for vaccination, like kids under 12.
- Concerns over the Delta variant.
- MUNSON HEALTHCARE



# Here for your health.

- All staff and providers continue to screen for symptoms daily.
- Universal masking still in place in all clinical settings.
- Patients and visitors continue to be screened at entrances.

# Health Department Updates

IIII

IIIII

0000

T



# Grand Traverse County Health Department

Wendy Hirschenberger, M.P.H. Health Officer

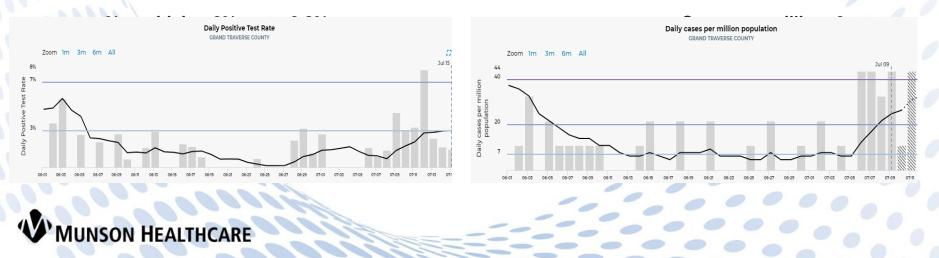




### Wendy Hirschenberger, MPH

### **GTCHD Current COVID-19 Case Trends**

- Increase in overall cases starting July 8th, 2021
  - Went from averaging less than one case a day (end of June) and now up to 4 cases a day
  - Best week 6/21-6/27: 1 case; Current week: 7/12 7/19: 26 cases
  - June: 6% of our cases linked to travel in/out of area; 16% linked to large group gatherings July: 32% of our cases linked to travel in/out of area; 24% linked to large group gatherings 3 week increase in % positivity and cases





### GTCHD COVID-19 Vaccination:

- If you have a student-athlete that is playing fall sports, you need to start the vaccination process now, so they are fully vaccinated before school and the sports season start.
- If they get their first dose this week, they will be fully vaccinated by the week of August 24th.
- Currently on 45.9% of those 12-19 (school age eligible to be vaccinated) are fully vaccinated
  - 12-15 year olds: 35.8%
  - 16-19 year olds: 56.5%

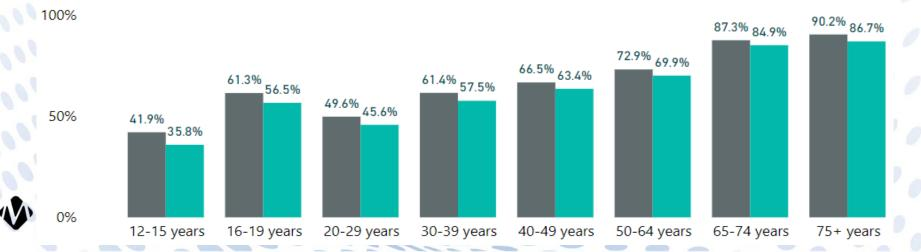


### Wendy Hirschenberger, MPH

### **Vaccination Progress**

Vaccination coverage rates for GT County residents of the 12+ population:

- 68.7% initial dose
- 65.2% completion
  COVID Vaccine Coverage by Age Group



Initiation



### GTCHD expands COVID-19 testing hours:

- Testing is drive-up and is done in the parking lot behind the main building under the carports
  - Location: 2600 LaFranier Rd. Traverse City, MI, 49686
- Regular hours: Monday and Wednesday from 9 a.m. 12:00 p.m. and 1 4:00 p.m.
- Additional hours this week: Thursday, July 22 from 11 a.m. 3 p.m.
- Results are delivered electronically (email/text) within two hours
- Additional testing will be offered each week as demand dictates up to 5 days a week

### GTCHD COVID-19 testing data:

- Week of 7/16 7/19, GTCHD performed 69 COVID-19 tests (2.9%)
- Up from an average of 14 the previous two weeks
- 26 tests performed on 7/19 (Monday), 2 positive



Wendy Hirschenberger, MPH

### WALK-IN CLINIC SCHEDULE - July 19 - 24:

Date: Tuesday, July 20 Clinic Location: Cherryland Mall Time: 11:00 a.m. - 6:30 p.m.

Date: Thursday, July 22 Clinic Location: Cherryland Mall Time: 9:00 a.m. - 4:00 p.m.

\*12-15 require a guardian present, 16-17 require guardian consent

Protect yourself and the community... get your shot today!





# **District Health Department #10** Jordan Powell, M.P.H. Epidemiologist



## **District Health Department #10**

Jordan Powell, Epidemiologist

- Case trends:
  - Cases steady: July 3 July 9= 23 cases; July 10 July 16= 22 cases
  - Daily cases per million increasing: July 2 = 11.29; July 9 = 12.99
  - Percent positivity increasing: July 2 = 1.37%; July 9 = 1.79%
- Total vaccines administered by DHD#10: 103,788 as of 7/14/21
- Numerous pop-up clinics scheduled go to www.dhd10.org/events
- Walk-ins welcome during the week, encourage calling ahead or coming during normal clinic dates and times – vary for each county, check website for more info
- COVID-19 vaccine page: www.dhd10.org/covid-19-vaccine
- Coronavirus page: www.dhd10.org/coronavirus
- Sign up for Public Health Alerts at www.dhd10.org/subscribe

## SON HEALTHCAR

### Need a COVID-19 Vaccine?

Go to www.dhd10.org/schedule to schedule an appointment in your county.



or call 888-217-3904 for assistance.

Walk-ins welcome but call first to be sure a nurse is available

Thank you. Questions?

um

IIIII

mm

000000

**D** 

### **Community Resources**

**211** Michigan 211 or 844-875-9211 www.mi211.org **Area Agency on Aging of Northwest** Michigan (AAANM) 1-800-442-1713, 231-947-8920 info@aaanm.org Senior hotline: 231-715-5557 **Northwest Michigan Health Services** www.nmhsi.org 231-947-0351

W MUNSON HEALTHCARE

Grand Traverse County Health Department www.grandtraverse.org/2394 gtchd@gtcountymi.gov or 231-715-5557

Health Department of Northwest Michigan and Benzie Leelanau District Health Dept.

www.nwhealth.org www.bldhd.org

**District Health Department #10** 

covid@dhd10.org or www.dhd10.org Sign up for Public Health Alerts at www.dhd10.org/subscribe

# **Stay Connected to Munson Healthcare**



Sign up for our Newsletter: munsonhealthcare.org/newsletter



Follow us on Facebook, LinkedIn, Instagram, Twitter, and YouTube



Visit us at munsonhealthcare.org

